

Range: Simple

Product Specification Sheet

Product: End Support

Description:

Seat support to be used in a pair or together with a Mid support to create a bench for the Simple range, designed to be used in an arrangement. Precast concrete.

Colour: Available in standard colours

White:WH03, WH06Light Grey:LG01, LG02, LG05Dark Grey:BL02Black:BL03Buff:YL01Other colours available on request

Finish:

Concrete:Light Acid EtchedTimber:N/AOther finishes available on request

Fixing: Surface Fixed

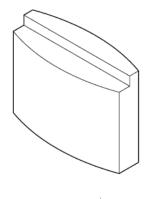
Unit should be placed on finished surface, using appropriate lifting equipment, supplied with a fixing kit to allow fixing down.

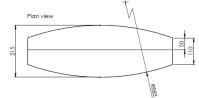
Packing:


Banded & protected on a pallet. Unit to be removed from the pallet before installation.


Standard Shipping:

Dedicated delivery or pallet service available by request









Technical Details:

| Length: | 205mm |
|---------|-------|
| Depth: | 600mm |
| Height: | 450mm |
| Weight: | 133Kg |

Bespoke Concrete t/a Bespoke Concrete Products Limited

Registered in England, Company Registration Number 02773783 VAT Number GB605504275 t: +44 (0) 1661 839340 e: askus@bespokeconcrete.co.uk w: www.bespokeconcrete.co.uk a: Tynedale Works Princess Way Low Prudhoe Northumberland NE42 6PL



